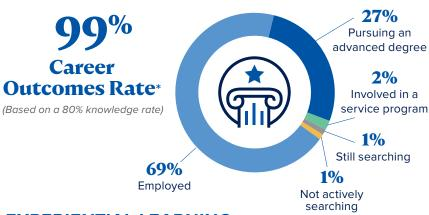
2021 Career Outcomes







FIRST DESTINATION



COLLEGE OF ARTS AND SCIENCES

100% Outcome Rate

51% Employed 44% Pursuing an advanced degree

4% Involved in a service program

1% Not actively searching

(Based on a 80% knowledge rate)

COLLEGE OF NURSING

99% Outcome Rate

93% Employed

3% Pursuing an advanced degree

1.5% Involved in a service program

1.5% Not actively searching

1% Still searching

(Based on a 70% knowledge rate)

EXPERIENTIAL LEARNING



80% completed an internship or research project

All College of Nursing students complete clinical rotations and long-term practicums as part of their coursework.

HEIDER COLLEGE OF BUSINESS 99% Outcome Rate

83% Employed

15% Pursuing an advanced degree

1% Still searching

0.5% Involved in a service program

0.5% Not actively searching

(Based on a 90% knowledge rate)

WHERE OUR GRADUATES ARE GOING



Creighton undergraduates reside, work or study in cities across the country and world.

Plus Washington, D.C. Countries

China, Dominican Republic, France, Grenada, South Korea, Spain, Thailand, United Kingdom



NOTABLE INTERNSHIP SITES

Blue Cross Blue Shield of Nebraska

Boys Town National Research Hospital

Chewy, Inc.

CHI Health

CNN

Conagra Brands

Deloitte

Dignity Health

ΕY

Federal Reserve Bank of Kansas City

fnho

Gallup

GE Healthcare

Habitat for Humanity

Henry Doorly Zoo and Aquarium

Hudl

JPMorgan Chase & Co.

Kaiser Permanente

Kiewit KPMG

Lawrence Livermore National

Laboratory

Make-A-Wish Foundation

Mayo Clinic

Mutual of Omaha

PayPal PwC

QLI

RSM

Shutterfly

Spreetail

Television Academy

The Joslyn Art Museum

U.S. Department of Justice

U.S. Department of State

U.S. House of Representatives & Senate

U.S. Secret Service Union Pacific

UNMC

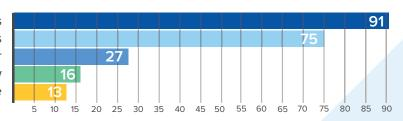
Wells Fargo

WP Engine



OUR STUDENTS GO ONTO ADVANCED STUDIES

Creighton University prepares undergraduate students to go into a wide variety of graduate and professional programs. Health Professions
Master's
Other
Law
Doctorate



TOP EMPLOYER INDUSTRIES

- 1. Health Care
- 2. Financial Services and Insurance
- 3. Accounting
- 4. Technology and Software
- 5. Education
- Advertising, Public Relations and Marketing
- 7. Food and Beverage
- 8. Nonprofit/NGO

- 9. Consulting
- 10. Community and Social Services
- 11. Scientific/Laboratory
- 12. Transportation and Logistics
- 13. Government/Politics
- 14. Sports, Media and Entertainment
- 15. Retail/Fashion
- 16. Manufacturing
- 17. Biotech, Pharma and Life Sciences

- 18. Energy and Utilities
- 19. Legal
- 20. Real Estate
- 21. Architecture and Engineering
- 22. Hotel, Hospitality and Tourism
- 23. Agriculture and Environmental Services
- 24. Military and Defense
- 25. Fine and Performing Arts

WHAT OUR GRADUATES ARE EARNING

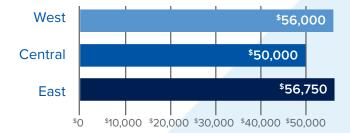
\$50,000

\$85,000

Median Salary Overall

Top Earner

Median Wage by Region



NOTABLE EMPLOYERS







Kiewit

















ge BOYS T

















College of Arts and Sciences

Median salary overall \$34,000

Top earner \$77,000

By region

West \$40,000 Central \$33,000 East \$40,000

College of Nursing

Median salary overall \$58,000 (\$29/hr)

Top earner

\$75,700 (\$37.85/hr)

By region

West \$64,000 Central \$56,400 East \$62,000

Heider College of Business

Median salary overall \$55,000

Top earner \$85,000

By region

West \$56,000 Central \$53,000 East \$60.000



*Creighton University measures the post-graduation career outcomes for its graduating class through first-destination surveys (FDS). The FDS data collection and reporting is managed by Analytics & Institutional Research in collaboration with the John P. Fahey Career Center following the procedures outlined in the NACE Standards and Protocols for Undergraduate First Destination Surveys.